
Automated Teamcenter CAD Validation

Brian Walker Honeywell Aerospace

Annalise Suzuki Elysium Inc



Presenter Background

Global Product Data Interoperability Summit | 2016

Brian Walker

Work Experience

Honeywell Aerospace

- MBE Tools & Process Development Lead
- PLM Strategy & Governance
- Previously in mechanical design (valves, engine installations, and APUs) Mechanical design experience in automotive & aerospace industries prior to Honeywell.

Education

- B.S. Mechanical Engineering Michigan Tech
- M.E. Systems Engineering Penn State











Presenter Background

Global Product Data Interoperability Summit | 2016

Annalise Suzuki

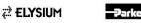
Work Experience

Elysium Inc

- Director, Americas Sales and Engagements
- Product Management
- Responsible to ensure Americas team understands and delivers customer requirements for success; Allocate appropriate resources to projects and drive product development. Influence global company strategy.

Industry Involvement

- AIAG MBE Workgroup Volunteer
- JT Open TRB Member
- CAx-IF / ProSTEP / PDES Inc. / LoTAR









Team members

Global Product Data Interoperability Summit | 2016

Elysium

- Annalise Suzuki, Director, Americas Sales and Engagements
- Masayuki Yonezawa, ASFALIS Technical Application Engineer

Honeywell Aerospace

- Cristina Martinez, MBE Tools & Process Development Lead
- Marco Vaquera, Data Exchange Solution Architect
- Ravikiran Choudhari, Development Lead







Honeywell Aerospace Overview

Global Product Data Interoperability Summit | 2016

FACTS

- Headquartered in Phoenix, Arizona
- ~38,000 employees worldwide
- ~100 worldwide manufacturing and service sites
- Annual revenue of ~\$12 billion

STRENGTHS

- Global leader in aviation industry
- Driving modernization of global air traffic management (ATM)
- Developing innovative safety products
- Committed to improving operational efficiencies









Honeywell's Business

Global Product Data Interoperability Summit | 2016



Aerospace

Phoenix, AZ and Rolle, Switzerland headquarters

- \$38.6B in sales
- Approximately **129,000** employees, 1,300 sites, 70 countries
- Morris Plains, NJ global corporate headquarters



Morris Plains, NJ headquarters





Elysium Overview

Global Product Data Interoperability Summit | 2016

Founded: 1984

Employees: 95 (56 Development)

3D Data Expertise:

Translation

- Geometry Healing
- Quality Management
- Validation
- Simplification
- Reverse Engineering / Point Cloud Rendering
- Off-the-Shelf, OEM, & Migration Services

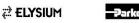















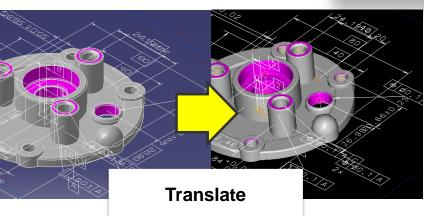


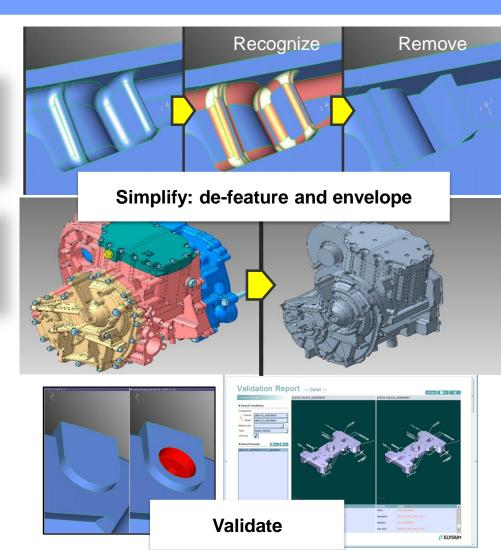




Advanced Technologies for the Model-Based Enterprise















Current State

Global Product Data Interoperability Summit | 2016

Honeywell has the need to translate CAD data for multiple interoperability and compliance reasons. A quality measure is then necessary to asses the data, but ...

- Manual validation is cumbersome
- Validation results are inconsistent
- There is no established criteria to measure validation integrity







Automated Validation Critical Requirements (High Level)

- 1. Apply standardized validation criteria
- 2. Validation report must be user friendly
- 3. Existing Export control measures must not be bypassed









How do we get there?

Global Product Data Interoperability Summit | 2016

This track will provide an overview of the solution as well as the formed partnership between Honeywell and **Elysium implementing ASFALIS within Team Center.**









Requirements

Global Product Data Interoperability Summit | 2016

The following validation scenarios must be addressed:

- Design revision documentation
 - To document unknown changes between different revisions of the same ITEM
- Translation validation
 - A master-derivative validation process
- Validation of step files for downstream process consumption
 - Provide validated STEP format CAD data to other processes that might need to consume datasets
- Product Data Quality (PDQ) Verification compare
 - CAD Verification on demand

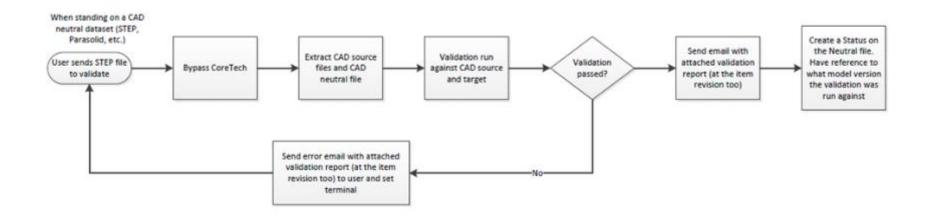




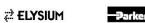




About the solution



Use case	Service Name	description
Use case 1	honREVval	Unknown changes between revisions
Use case 3	honDERval	Master-derived compare (from same revision)
Use case 4	honSTPval	Master-derivative compare when target is STEP
Use case 5	honPDQval	PDQ assessment and compare





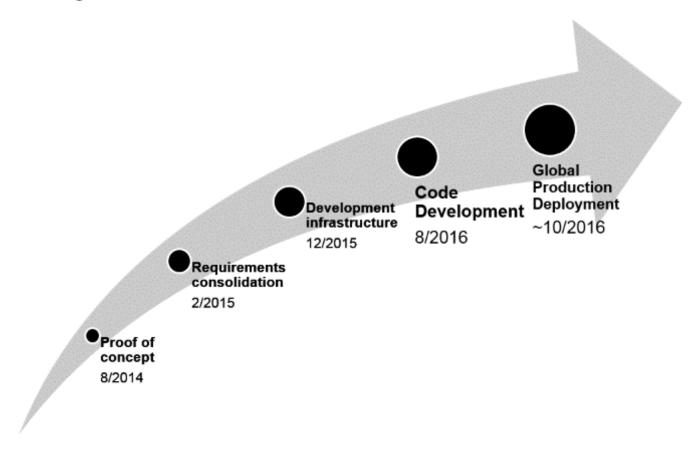




Project Schedule

Global Product Data Interoperability Summit | 2016

Project Schedule









Storyboard – CAD Validation end user interface

Global Product Data Interoperability Summit | 2016

1) Select Master dataset



2) Select Derived dataset



3) Validate









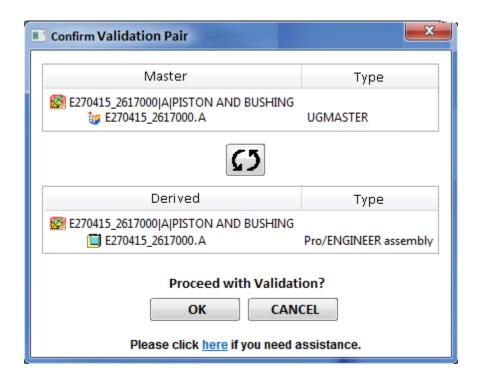




Storyboard - Validation Report

Global Product Data Interoperability Summit | 2016

4) Confirm Validation pair





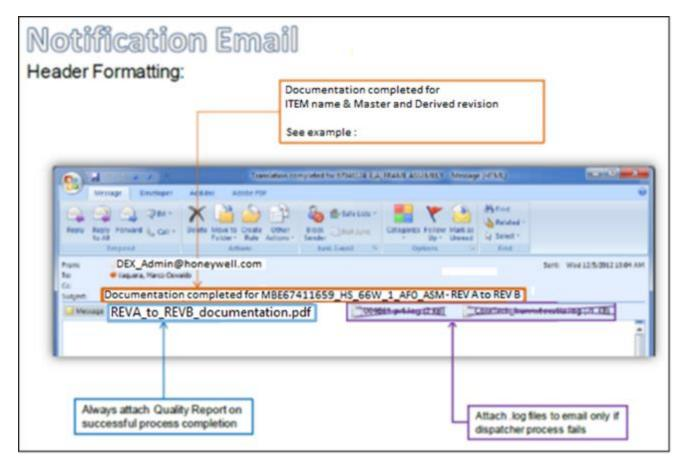




Storyboard – Communication for End Users

Global Product Data Interoperability Summit | 2016

5) Email Notification for end user





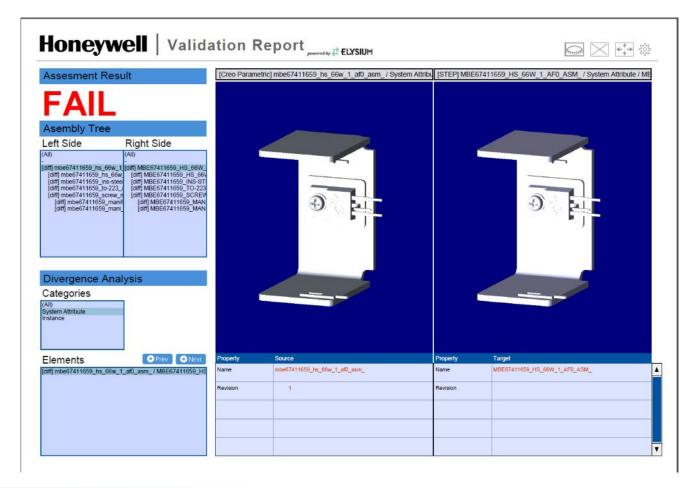




Storyboard – Validation Report

Global Product Data Interoperability Summit | 2016

6) 3D PDF Validation Report

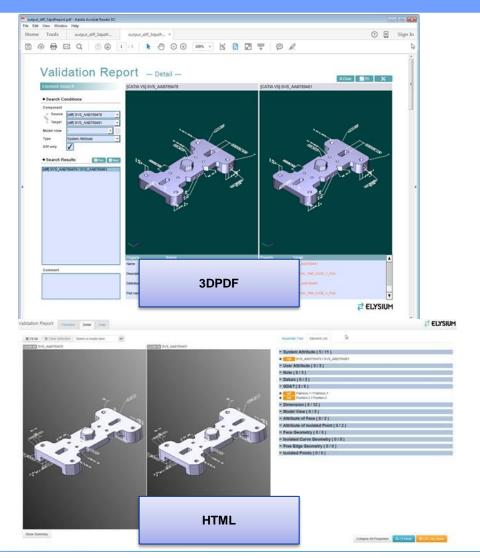


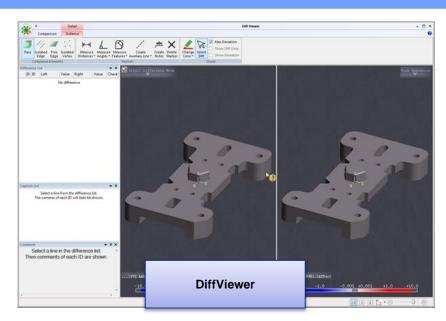






Validation Reporting & Viewing











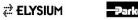






Customization and Demos

- Viewability / presentation options
 - Model views, type of variance, ALL
- Check criteria and reporting
 - -On/Off
 - Tolerance
 - –Color map
 - Max deviation
- Demos:
 - -HTML, 3DPDF











Challenges/ Lessons Learned

- User acceptance Getting users to think past their specific role
 - Hard to define requirements when different stakeholders don't understand the big picture
- Aligning with the business needs
 - Deliver the right data, rapidly and easily at the right context at the right time!
- Enhance end user experience
 - Easy and standardized way to communicate validation issues
 - Development of public space to share CAD validation best practices









Customizing PDQ Checks

Global Product Data Interoperability Summit | 2016

Elysium offers 78 total PDQ check items! Options to filter:

Based on CAD system



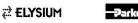
- Based on internal rules
 - Run large sampling, especially problematic cases
- Based on OEM criteria/ Standard/ Other















Methodology for Verification

- Leverage CAD system modeling tolerance and kernel rules
 - Different PDQ criteria makes sense for each CAD format:
 - -NX, CATIA V4, CATIA V5, Creo, STEP, SolidWorks
- Further enhance according to downstream use
 - LoTAR
 - Toolpath generation
 - Inspection
 - FEA
 - Visualization
 - Iterative process and requires cooperation from end consumers to provide feedback











For additional information, please contact:

Cristina Martinez – <u>cristina.martinez@Honeywell.com</u>

Marco Vaquera – <u>marco.vaquera@Honeywell.com</u>

Annalise Suzuki – annalise.suzuki@elysiuminc.com

Masayuki Yonezawa – <u>masayuki.yonezawa@elysiuminc.com</u>





